



Solving Subaru 2.5L Head Gasket Problems With Fel-Pro®

INSIDE THE PROBLEM




Fig 1. External oil leak from failed gasket

The EJ-series 2.5L boxer engine has been powering many of Subaru's vehicles since its introduction in 1996. There are many different variations of this engine; some are SOHC and others are DOHC. Many are naturally aspirated, while others are turbocharged. Despite these differences, all of these engines share the potential for developing head gasket leaks.

The OE gaskets were composite or early-generation Multi-Layer Steel (MLS) gaskets, and both designs can be prone to leaks. Shortly after installation, these gaskets tend to leak combustion gases or coolant internally, often resulting in an oily residue or smell in the coolant overflow bottle leading to coolant loss and overheating. As these gaskets age, they tend to develop external coolant and/or oil leaks which are initially noticed by the smell of oil or coolant burning off the exhaust system and are seen at the head gasket joint.

CAUSES

For these Subaru head gaskets, there are many factors that cause leaking, but most experience a combination of these issues.

 Heat cycles: Even though the motors are all aluminum and the heads and block expand at similar rates, these lightweight castings flex as they heat and cool, scrubbing away at the OE composite gasket and the coating on the OE MLS gasket.

- Boxer engine configuration: Subaru uses boxer or flat horizontally opposed engines exclusively in their vehicles. In a flat engine, the cylinders are parallel to the ground instead of angled up in an inline or V configuration. This means that oil remains in contact with the head gaskets instead of draining back to the oil pan when the engine is shut off. Over time, oil can cause an inferior head gasket to deteriorate.
- Electrolysis: Many later-model Subarus experiencing external coolant leaks also have corrosion present on the battery and/or on the ground cable for the battery. While it sounds strange, the extra resistance causes electrolysis in the cooling system, causing the coolant to become corrosive.
- Abnormal combustion: Head gasket failure can occur on naturally aspirated 2.5L Subaru engines due to detonation or pre-ignition. It is more common for owners of turbocharged models to experience this type of failure though, due to increased cylinder pressures. This issue is further multiplied because many owners of turbocharged Subarus modify the engine and increase boost pressure to increase the power output. This creates even higher cylinder pressures and temperatures, which increase the likelihood of abnormal combustion.



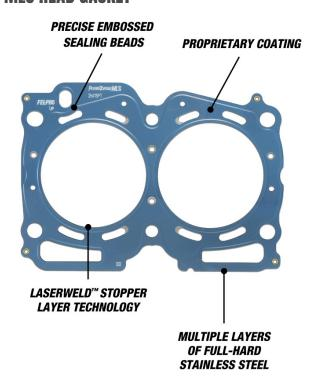
Fig 2. Head gasket damage resulting in external leak








THE SOLUTION: FEL-PRO® PERMATORQUE® MLS HEAD GASKET



Fel-Pro's PermaTorque MLS head gasket with LaserWeld™ stopper layer technology provides a reliable seal that addresses head gasket problems. PermaTorque MLS gaskets are designed for the repair environment on an application-specific basis, using multiple layers of full-hard stainless steel with embossed beads and specialized coatings.

The sealing beads, made by forming the full hard stainless steel, function like springs following cylinder head movement to maintain sealing stress through heat cycling under extreme conditions. The exclusive coating negates the possibility for excessive scrubbing as the castings expand and contract. The coating also compensates for surface finishes as rough as 80 Ra, instead of the 30 Ra or less often required by 0E MLS head gaskets.

On demanding applications like the Subaru 2.5L engine, Fel-Pro incorporates LaserWeld technology to improve sealing. The LaserWeld stopper layer precisely controls and limits the compression of the multiple layers within an MLS head gasket to ensure proper sealing stress. Originally developed for use in stock car racing, it is proven to hold up to the most extreme conditions.



This stopper layer withstands cylinder pressure which helps to promote extended head gasket life and allows the gasket to perform exceptionally well in engines with performance enhancements.

INSTALLATION TIPS

As with most engines that use torque-to-yield head bolts, it is important to install new head bolts when servicing Subaru 2.5L head gaskets to ensure proper bolt loading, even though the OE may not recommend new head bolts. Installing new head bolts is good insurance for a long-lasting sealing job. The old head bolts have seen countless heat cycles and combustion events.

Visit <u>FelPro.com</u> to learn more about how our gaskets are designed for the repair environment to help seal imperfect sealing surfaces. Find Fel-Pro products with our easy <u>part finder</u> and products near you with our part store and repair shop locator.

The content contained in this article is for informational purposes only and should not be used in lieu of seeking professional advice from a certified technician or mechanic. We encourage you to consult with a certified technician or mechanic if you have specific questions or concerns relating to any of the topics covered herein. Under no circumstances will we be liable for any loss or damage caused by your reliance on any content.







